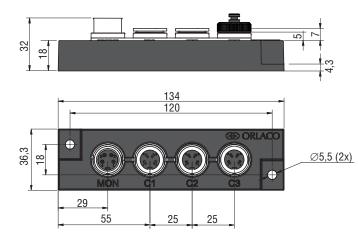
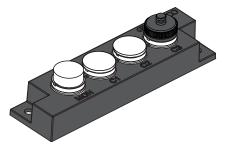
Switcher UNI serie IP67 Article no. 0404080 2017 • DS0963213 EN A 01



# **Product Data**

Dimensions





units in mm





# **TECHNICAL DATA**

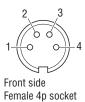
# Switcher UNI serie IP67

### Article number Description

Camera input Monitor output Power input Housing Protection Weight Operating temperature

### Description 0404080

Inputs and power supply for at the maximum of 3 cameras and even in combination with a Y-split cable 4 cameras, output for monitor, waterproof IP67. 3 inputs PAL/NTSC, 1V/pp PAL/NTSC, 1V/pp 12V/DC ±1,5V from the monitor ABS, black IP67 0,149kg -40°C to +85°C.



### Electrical connection Front side sockets

1 = Coax core = Video signal 2 = Coax shielding = Video GND

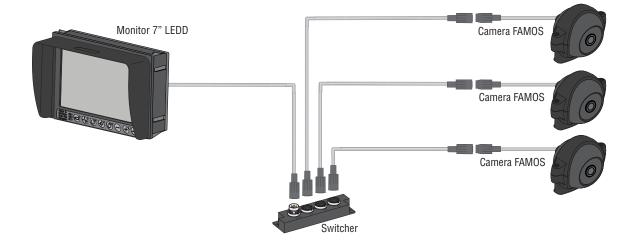
3 = Red = 12V/DC4 = Black = 0V



Front side male 4p socket

## Application

Example of application of a switcher in a typical system (with Monitor 7' LEDD) Important: The maximal length between the switcher and the monitor is 20 m



All data subject to change without notice. All dimensions are for commercial purpose only.

The camera/display systems from Orlaco comply with the latest CE, ADR, EMC and mirror-directive regulations, where applicable. All products are manufactured in accordance with the ISO 9001 quality management system, ISO/TS 16949 quality automotive, ISO 14001 environmental management systems and all Ex products with the IECEx scheme and ATEX directives, where applicable.





